National Semiconductor is now part of Texas Instruments.

Search http://www.ti.com/ for the latest technical information and details on our current products and services.



May 1998

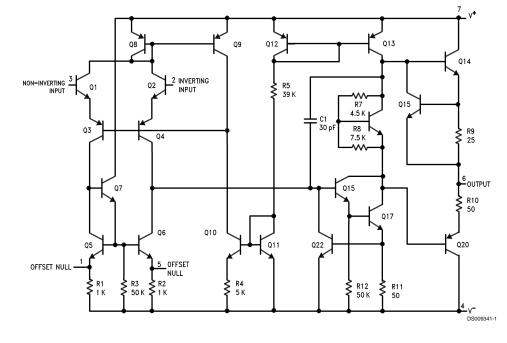
LM741 Operational Amplifier

General Description

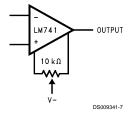
The LM741 series are general purpose operational amplifiers which feature improved performance over industry standards like the LM709. They are direct, plug-in replacements for the 709C, LM201, MC1439 and 748 in most applications.

The amplifiers offer many features which make their application nearly foolproof: overload protection on the input and output, no latch-up when the common mode range is exceeded, as well as freedom from oscillations. The LM741C/LM741E are identical to the LM741/LM741A except that the LM741C/LM741E have their performance guaranteed over a 0°C to +70°C temperature range, instead of -55°C to +125°C.

Schematic Diagram



Offset Nulling Circuit



Absolute Maximum Ratings (Note 1)

If Military/Aerospace specified devices are required, please contact the National Semiconductor Sales Office/ Distributors for availability and specifications.

(Note 6)

	LM741A	LM741E	LM741	LM741C
Supply Voltage	±22V	±22V	±22V	±18V
Power Dissipation (Note 2)	500 mW	500 mW	500 mW	500 mW
Differential Input Voltage	±30V	±30V	±30V	±30V
Input Voltage (Note 3)	±15V	±15V	±15V	±15V
Output Short Circuit Duration	Continuous	Continuous	Continuous	Continuous
Operating Temperature Range	-55°C to +125°C	0°C to +70°C	-55°C to +125°C	0°C to +70°C
Storage Temperature Range	-65°C to +150°C	-65°C to +150°C	-65°C to +150°C	-65°C to +150°C
Junction Temperature	150°C	100°C	150°C	100°C
Soldering Information				
N-Package (10 seconds)	260°C	260°C	260°C	260°C
J- or H-Package (10 seconds)	300°C	300°C	300°C	300°C
M-Package				
Vapor Phase (60 seconds)	215°C	215°C	215°C	215°C
Infrared (15 seconds)	215°C	215°C	215°C	215°C
See AN-450 "Surface Mounting Me	thods and Their Effect of	on Product Reliability" fo	or other methods of solo	lering
surface mount devices.				

400V

400V

400V

400V

Electrical Characteristics (Note 4)

ESD Tolerance (Note 7)

Parameter	Conditions	LM7	41A/LN	//741E		LM741		LM741C			Units
		Min	Тур	Max	Min	Тур	Max	Min	Тур	Max	
Input Offset Voltage	T _A = 25°C										
	$R_S \le 10 \text{ k}\Omega$					1.0	5.0		2.0	6.0	mV
	$R_S \le 50\Omega$		0.8	3.0							mV
	$T_{AMIN} \le T_A \le T_{AMAX}$										
	$R_S \le 50\Omega$			4.0							mV
	$R_S \le 10 \text{ k}\Omega$						6.0			7.5	mV
Average Input Offset				15							μV/°C
Voltage Drift											
Input Offset Voltage	$T_A = 25^{\circ}C, V_S = \pm 20V$	±10				±15			±15		mV
Adjustment Range											
Input Offset Current	T _A = 25°C		3.0	30		20	200		20	200	nA
	$T_{AMIN} \le T_A \le T_{AMAX}$			70		85	500			300	nA
Average Input Offset				0.5							nA/°C
Current Drift											
Input Bias Current	T _A = 25°C		30	80		80	500		80	500	nA
	$T_{AMIN} \le T_A \le T_{AMAX}$			0.210			1.5			0.8	μΑ
Input Resistance	$T_A = 25^{\circ}C, V_S = \pm 20V$	1.0	6.0		0.3	2.0		0.3	2.0		MΩ
	$T_{AMIN} \le T_A \le T_{AMAX}$	0.5									ΜΩ
	V _S = ±20V										
Input Voltage Range	T _A = 25°C							±12	±13		V
	$T_{AMIN} \le T_A \le T_{AMAX}$				±12	±13					V

www.national.com

Electrical Characteristics (Note 4) (Continued)

Parameter	Conditions	LM7	41A/LN	//741E	LM741			LM741C			Units
		Min	Тур	Max	Min	Тур	Max	Min	Тур	Max	
Large Signal Voltage Gain	$T_A = 25^{\circ}C, R_L \ge 2 \text{ k}\Omega$										
	$V_S = \pm 20V, V_O = \pm 15V$	50									V/mV
	$V_S = \pm 15V, V_O = \pm 10V$				50	200		20	200		V/mV
	$T_{AMIN} \le T_A \le T_{AMAX}$										
	$R_L \ge 2 k\Omega$,										
	$V_S = \pm 20V, V_O = \pm 15V$	32									V/mV
	$V_S = \pm 15V, V_O = \pm 10V$				25			15			V/mV
	$V_S = \pm 5V, V_O = \pm 2V$	10									V/mV
Output Voltage Swing	V _S = ±20V										
	$R_L \ge 10 \text{ k}\Omega$	±16									V
	$R_L \ge 2 k\Omega$	±15									V
	V _S = ±15V										
	$R_L \ge 10 \text{ k}\Omega$				±12	±14		±12	±14		V
	$R_L \ge 2 k\Omega$				±10	±13		±10	±13		V
Output Short Circuit	T _A = 25°C	10	25	35		25			25		mA
Current	$T_{AMIN} \le T_A \le T_{AMAX}$	10		40							mA
Common-Mode	$T_{AMIN} \le T_A \le T_{AMAX}$										
Rejection Ratio	$R_S \le 10 \text{ k}\Omega, V_{CM} = \pm 12V$				70	90		70	90		dB
	$R_S \le 50\Omega$, $V_{CM} = \pm 12V$	80	95								dB
Supply Voltage Rejection	$T_{AMIN} \le T_A \le T_{AMAX}$										
Ratio	$V_S = \pm 20V$ to $V_S = \pm 5V$										
	$R_S \le 50\Omega$	86	96								dB
	$R_S \le 10 \text{ k}\Omega$				77	96		77	96		dB
Transient Response	T _A = 25°C, Unity Gain										
Rise Time			0.25	0.8		0.3			0.3		μs
Overshoot			6.0	20		5			5		%
Bandwidth (Note 5)	T _A = 25°C	0.437	1.5								MHz
Slew Rate	T _A = 25°C, Unity Gain	0.3	0.7			0.5			0.5		V/µs
Supply Current	T _A = 25°C					1.7	2.8		1.7	2.8	mA
Power Consumption	T _A = 25°C										
	$V_S = \pm 20V$		80	150							mW
	$V_S = \pm 15V$					50	85		50	85	mW
LM741A	V _S = ±20V										
	$T_A = T_{AMIN}$			165							mW
	$T_A = T_{AMAX}$			135							mW
LM741E	V _S = ±20V										
	$T_A = T_{AMIN}$			150							mW
	$T_A = T_{AMAX}$			150							mW
LM741	V _S = ±15V										
	$T_A = T_{AMIN}$					60	100				mW
	$T_A = T_{AMAX}$					45	75				mW

Note 1: "Absolute Maximum Ratings" indicate limits beyond which damage to the device may occur. Operating Ratings indicate conditions for which the device is functional, but do not guarantee specific performance limits.

Electrical Characteristics (Note 4) (Continued)

Note 2: For operation at elevated temperatures, these devices must be derated based on thermal resistance, and T_j max. (listed under "Absolute Maximum Ratings"). $T_j = T_A + (\theta_{jA} P_D)$.

Thermal Resistance	Cerdip (J)	DIP (N)	HO8 (H)	SO-8 (M)
θ _{jA} (Junction to Ambient)	100°C/W	100°C/W	170°C/W	195°C/W
θ_{jC} (Junction to Case)	N/A	N/A	25°C/W	N/A

Note 3: For supply voltages less than ±15V, the absolute maximum input voltage is equal to the supply voltage.

Note 4: Unless otherwise specified, these specifications apply for $V_S = \pm 15V$, $-55^{\circ}C \le T_A \le +125^{\circ}C$ (LM741/LM741A). For the LM741C/LM741E, these specifications are limited to $0^{\circ}C \le T_A \le +70^{\circ}C$.

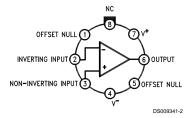
Note 5: Calculated value from: BW (MHz) = 0.35/Rise Time(μ s).

Note 6: For military specifications see RETS741X for LM741 and RETS741AX for LM741A.

Note 7: Human body model, 1.5 k Ω in series with 100 pF.

Connection Diagram

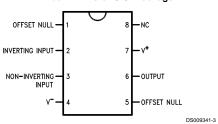
Metal Can Package



Note 8: LM741H is available per JM38510/10101

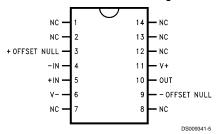
Order Number LM741H, LM741H/883 (Note 8), LM741AH/883 or LM741CH See NS Package Number H08C

Dual-In-Line or S.O. Package



Order Number LM741J, LM741J/883, LM741CM, LM741CN or LM741EN See NS Package Number J08A, M08A or N08E

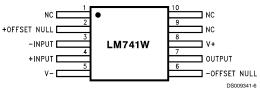
Ceramic Dual-In-Line Package



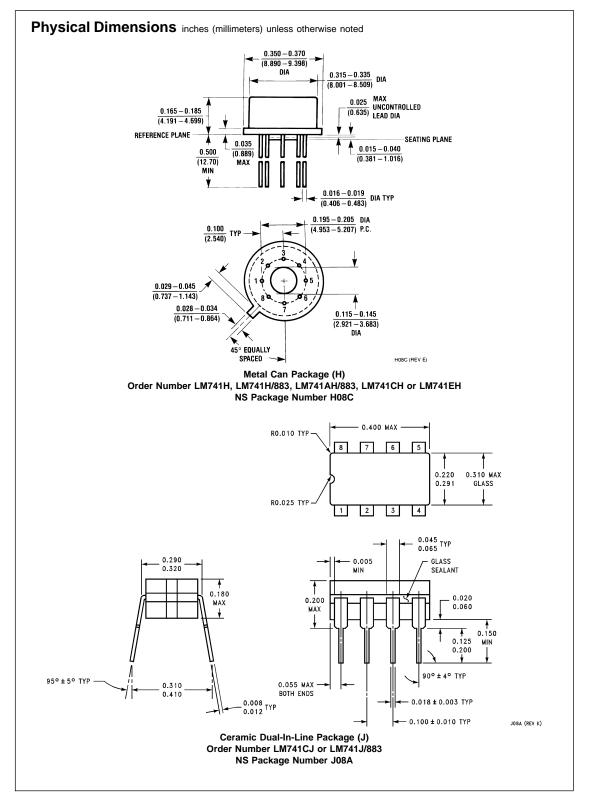
Note 9: also available per JM38510/10101
Note 10: also available per JM38510/10102

Order Number LM741J-14/883 (Note 9), LM741AJ-14/883 (Note 10) See NS Package Number J14A

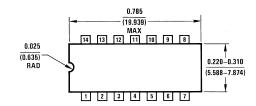
Ceramic Flatpak

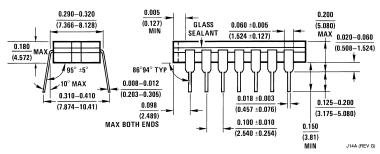


Order Number LM741W/883 See NS Package Number W10A

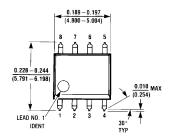


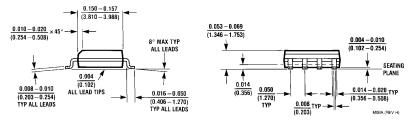
Physical Dimensions inches (millimeters) unless otherwise noted (Continued)





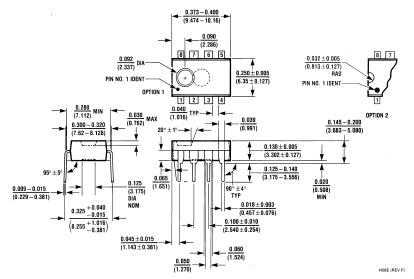
Ceramic Dual-In-Line Package (J) Order Number LM741J-14/883 or LM741AJ-14/883 NS Package Number J14A





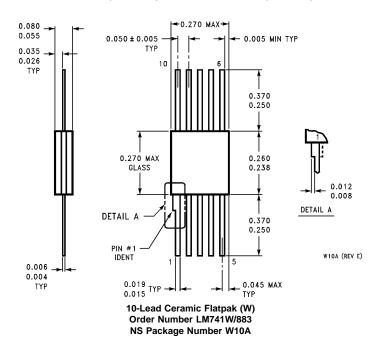
Small Outline Package (M) Order Number LM741CM NS Package Number M08A

Physical Dimensions inches (millimeters) unless otherwise noted (Continued)



Dual-In-Line Package (N) Order Number LM741CN or LM741EN NS Package Number N08E

Physical Dimensions inches (millimeters) unless otherwise noted (Continued)



LIFE SUPPORT POLICY

NATIONAL'S PRODUCTS ARE NOT AUTHORIZED FOR USE AS CRITICAL COMPONENTS IN LIFE SUPPORT DEVICES OR SYSTEMS WITHOUT THE EXPRESS WRITTEN APPROVAL OF THE PRESIDENT OF NATIONAL SEMICONDUCTOR CORPORATION. As used herein:

- 1. Life support devices or systems are devices or systems which, (a) are intended for surgical implant into the body, or (b) support or sustain life, and whose failure to perform when properly used in accordance with instructions for use provided in the labeling, can be reasonably expected to result in a significant injury to the user.
- 2. A critical component is any component of a life support device or system whose failure to perform can be reasonably expected to cause the failure of the life support device or system, or to affect its safety or effectiveness.



National Semiconductor Corporation

Tel: 1-800-272-9959 Fax: 1-800-737-7018 Email: support@nsc.com

www.national.com

National Semiconductor Europe

Europe
Fax: +49 (0) 1 80-530 85 86
Email: europe.support@nsc.com
Deutsch Tel: +49 (0) 1 80-530 85 85
English Tel: +49 (0) 1 80-532 78 32
Français Tel: +49 (0) 1 80-532 93 58
Italiano Tel: +49 (0) 1 80-534 16 80

National Semiconductor Asia Pacific Custo Response Group Tel: 65-2544466 Fax: 65-2504466 Email: sea.support@nsc.com

National Semiconductor Japan Ltd. Tel: 81-3-5639-7560 Fax: 81-3-5639-7507

Products > Analog - Amplifiers > Operational Amplifiers > General Purpose > LM741

X Product Forest

LM741 ₀

Operational Amplifier

See Also: LM107 - less noise & better accuracy

Generic P/N 741

Contents

• General Description

- Datasheet
- Package Availability, Models, Samples
 & Pricing
- Design Tools
- Application Notes

Parametric Tab	ole
Channels (Channels)	1
Input Output Type	Not Rail to Rail
Bandwidth, typ (MHz)	1
Slew Rate, typ (Volts/usec)	.50
Supply Current per Channel, typ (mA)	1.70
Minimum Supply Voltage (Volt)	10
Maximum Supply Voltage (Volt)	36,44
Offset Voltage, Max (mV)	6,5,3
Input Bias Current, Temp Max (nA)	800,1500,210
Output Current, typ (mA)	25
Voltage Noise, typ (nV/Hz)	30
Shut down	No
Special Features	Vos Adj

General Description

The LM741 series are general purpose operational amplifiers which feature improved performance over industry standards like the LM709. They are direct, plug-in replacements for the 709C, LM201, MC1439 and 748 in most applications.

The amplifiers offer many features which make their application nearly foolproof: overload protection on the input and output, no latch-up when the common mode range is exceeded, as well as freedom from oscillations.

The LM741C/LM741E are identical to the LM741/LM741A except that the LM741C/LM741E have their performance guaranteed over a 0°C to +70°C temperature range, instead of -55°C to +125°C.

Datasheet

Title	Size (in Kbytes)	Date	View Online	Download	Receive via Email
LM741 Operational Amplifier		24-Jun- 99	<u>View</u> <u>Online</u>	Download	Receive via Email
LM741 Mil-Aero Datasheet MNLM741-X	320 Kbytes		View Online	II Jownload I	Receive via Email
LM741 Mil-Aero Datasheet MNLM741A-X	20 Kbytes		<u>View</u> <u>Online</u>	Download	Receive via Email

Please use <u>Adobe Acrobat</u> to view PDF file(s). If you have trouble printing, see <u>Printing Problems</u>.

Package Availability, Models, Samples & Pricing

	Packa	ige		Models		Samples	Budgetary Pricin		
Part Number	Туре	# pins	Status	SPICE	IBIS	& Electronic Orders	Quantity	\$US eac	
LM741CN	MDIP	8	Full production	LM741.MOD	N/A	X	2500+	\$0.232	
LM741CH	TO-5	8	Full production	LM741.MOD	N/A	X	1K+	\$0.934	
LM741H	TO-5	8	Full production	LM741.MOD	N/A	X	250+	\$1.450	
LM741AH-MIL	TO-5	8	Preliminary	LM741.MOD	N/A				
LM741AH/883	TO-5	8	Full production	LM741.MOD	N/A	X	50+	\$5.100	

LM741H/883	TO-5	8	Full production	LM741.MOD	N/A	X	50+	\$2.050
LM741J/883	Cerdip	8	Full production	LM741.MOD	N/A	· ×	50+	\$1.450
LM741W/883	Cerpack	10	Full production	LM741.MOD	N/A	× ****	50+	\$9.600
LM741WG/883	Ceramic SOIC	10	Full production	LM741.MOD	N/A	× ****	50+	\$9.100
LM741WG-MPR	Ceramic SOIC	10	Preliminary	LM741.MOD	N/A			
JM38510/10101BG	TO-5	8	Full production	N/A	N/A		50+	\$5.100
JM38510/10101BP	Cerdip	8	Full production	N/A	N/A		50+	\$5.100
JM38510/10101BC	Cerdip	14	Full production	N/A	N/A		50+	\$5.200
JM38510/10101BH	Cerpack	10	Full production	N/A	N/A		50+	\$23.000
JM38510/10101SG	TO-5	8	Full production	N/A	N/A		50+	\$163.00
JM38510/10101SP	Cerdip	8	Full production	N/A	N/A		50+	\$195.00
LM741C MDC	die		Full production	LM741.MOD	N/A			

LM741C MWC	wafer	Full production	LM741.MOD	N/A		
LM741 MDS	die	Full production	LM741.MOD	N/A		
LM741 MW8	wafer	Full production	LM741.MOD	N/A		

Design Tools

Title	Size (in Kbytes)	Date	View Online	Download	Receive via Email
Amplifiers Selection Guide software for Windows	8 Kbytes	26-May- 2000		View	

Please use <u>Adobe Acrobat</u> to view PDF file(s). If you have trouble printing, see <u>Printing Problems</u>.

Application Notes

Title	Size (in Kbytes)	Date	View Online	Download	Rec vi Em
AP-SO: Reliability Reports Update Small Outline (SO) Package	109 Kbytes	4- Nov- 95	View Online	Download	Rece via Ema
AN-127: LM 143 Monolithic High Voltage Operational Amplifier Applications	248 Kbytes	4- Nov- 95	View Online	Download	Rece via Ema
AN-79: IC Preamplifier Challenges Choppers on Drift	173 Kbytes	4- Nov- 95	View Online	Download	Rece via Ema
LB-19: Predicting OP Amp Slew Rate Limited Response	89 Kbytes	28- Jun- 96	View Online	Download	Rece via Ema
AN-184: References for A/D Converters	98 Kbytes	4- Nov- 95	View Online	Download	Rece via Ema
References for A/D Converters (JAPANESE)	124 Kbytes				

AN-210: New Phase-Locked-Loops Have Advantages as Frequency to Voltage Converters (and more)	183 Kbytes	4- Nov- 95	View Online	Download	Rece via Ema
AN-227: Applications of Wide-Band Buffer Amplifiers	311 Kbytes	4- Nov- 95	View Online	Download	Rece via Ema
AN-48: Applications for a New Ultra-High Speed Buffer	148 Kbytes	4- Nov- 95	View Online	Download	Rece via Ema
AN-480: A 40 MHz Programmable Video Op Amp	181 Kbytes	4- Nov- 95	View Online	<u>Download</u>	Rece via Ema
AN-711: Application Note 711 LM78S40 Switching Voltage Regulator Applications	346 Kbytes	2- Mar- 99	View Online	Download	Rece via Ema
AN-71: Micropower Circuits Using the LM4250 Programmable Op Amp	195 Kbytes	4- Nov- 95	View Online	Download	Rece via Ema
AN-D: Versatile Monolithic V/Fs Can Compute as Well as Convert with High Accuracy	169 Kbytes	4- Nov- 95	View Online	Download	Rece via Ema
LB-17: LM118 Op Amp Slews 70V/microsecond	83 Kbytes	28- Jun- 96	View Online	Download	Rece via Ema
LB-42: Get Fast Stable Response From Improved Unity-Gain Followers	83 Kbytes	28- Jun- 96	View Online	Download	Rece via Ema

Please use <u>Adobe Acrobat</u> to view PDF file(s). If you have trouble printing, see <u>Printing Problems</u>.

[Information as of 18-Jul-2000]

Quick Search	<u>Parametric</u>	System	Product	Home
	<u>Search</u>	Diagrams	<u>Tree</u>	Home

About Languages . About the Site . About "Cookies"

National is QS 9000 Certified . Privacy/Security

Copyright © National Semiconductor Corporation

Preferences . Feedback